



## **FNB Namibia Unit Trusts** Fund Fact Sheets 31 October 2015

FNB Namibia Unit Trusts – General Equity Fund FNB Namibia Unit Trusts – Income Fund FNB Namibia Unit Trusts – Money Market Fund FNB Namibia Unit Trusts – Institutional Money Market Fund



investments

## **FNB Namibia Unit Trusts - General Equity Fund**

## **MONTHLY FEEDBACK – 31 October 2015**

#### **Portfolio Objective**

The fund aims to provide the investor with an easy, efficient and affordable vehicle for investing in shares on the Namibian Stock Exchange and Johannesburg Securities Exchange. The medium to long term goal is to provide superior returns while also containing the risks associated with Equity investments. This is achieved by investing in a broadly diversified portfolio and by active management. The fund will manage exposure to the market in general and to sectors in particular to achieve lower volatility of returns. Our stance within portfolios is defensive, preferring to invest in companies whose fundamental valuation remains compelling irrespective of the economic outlook and outcome. We believe this is prudent given heightened uncertainty.

## Investable Universe of Portfolio

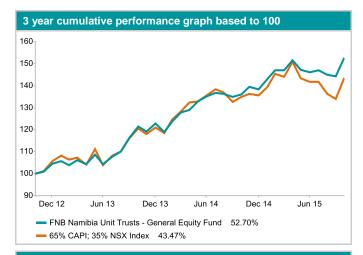
In order to achieve this objective, the securities normally to be included in the FNB Namibia Unit Trusts General Equity Fund will comprise a combination of financially sound ordinary shares and fixed income securities. The manager will be permitted to invest on behalf of the FNB Namibia Unit Trusts General Equity Fund in offshore investments as permitted by legislation.

Portfolio Data			
Portfolio Benchmark	65% CAPI; 35% NSX Index (since 30 Sept 2006)		
Portfolio Size	N\$ 20.88 million		
Portfolio Manager	Mishnah Seth		
Inception Date	1 February 1997		
Initial Management Fee	5.00% (incl. VAT)		
Annual Management Fee	1.00% p.a. (excl.VAT)		
Minimum Investment	Lump Sum: N\$ 10,000		
	Monthly: N\$ 500		
Contact Details	4th Floor, Millenium Building, Cnr Dr AB May and Robert Mugabe Street, Windhoek, Namibia Tel: 09264 61 299 8001/8 Fax: +264 (0)61 299 8040		

Price I	History (cpu)			
	27/10/2015	28/10/2015	29/10/2015	30/10/2015
NAV	758.456	756.277	753.446	756.536

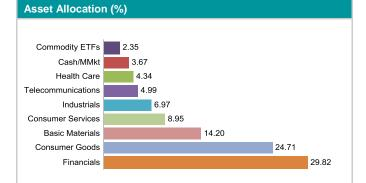
Distribution to Investors (cpu)						
	Dec'13	Jun'14	Dec'14	Jun'15		
Dividend	4.950	6.068	5.395	7.442		
Interest	0.415	0.539	0.762	0.863		
Distribution	5.365	6.607	6.156	8.304		

Distribution takes place Semi-annually : June, December



#### **Annualised Performance**

	1 year	3 years	5 years	7 years	10 years		
Fund	12.18%	15.15%	15.04%	16.20%	14.96%		
Benchmark	6.38%	13.15%	12.89%	-	-		



Top Holdings (%)			
British American Tob PLC	5.19	Namibian Breweries Ltd	4.94
OLD MUTUAL NAMIBIA	5.11	Mondi Ltd	4.92
SABMiller PLC	5.10	FNB Namibia Holdings Ltd	4.92
Naspers	5.10	FirstRand Ltd	4.59
Steinhoff International Holdings Itd	4.99	Standard Bank Group Ltd	4.02

Risk	Low	Low- Mod	Mod	Mod- High	High
Term	1-3 mths	3mths-1yr	1-3yrs	3-5yrs	5+yrs



investments

## FNB Namibia Unit Trusts - Income Fund

## **MONTHLY FEEDBACK – 31 October 2015**

### **Portfolio Objective**

The FNB Namibia Unit Trusts Income Fund aims to achieve the highest level of income consistent with low risk. The portfolio will be measured against the Alexander Forbes STEFI composite.

### Investable Universe of Portfolio

In order to achieve this objective, the portfolio may invest in domestic and South African cash and money market instruments issued by the banks, government, parastatals and corporates. The investment manager is mandated to invest in a fully discretionary fixed income portfolio managed according to the manager's best investment view taking active decisions on duration, yield curve shape and credit exposure.

Portfolio Data			
Portfolio Benchmark	STeFI Composite		
Portfolio Size	N\$ 98.12 million		
Portfolio Manager	Conrad Wood		
Inception Date	1 May 2002		
Initial Management Fee	0.75% (incl. VAT)		
Annual Management Fee	0.75% p.a. (excl.VAT)		
Minimum Investment	Lump Sum: N\$ 10,000		
	Monthly: N\$ 500		
Contact Details	4th Floor, Millenium Building, Cnr Dr AB May and Robert Mugabe Street, Windhoek, Namibia		
	Tel: 09264 61 299 8001/8		
	Fax: +264 (0)61 299 8040		

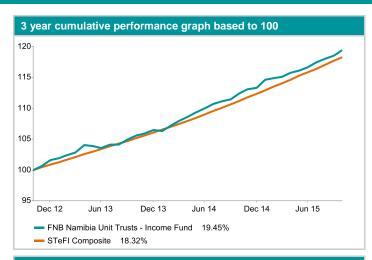
Price History (cpu)						
	27/10/2015	28/10/2015	29/10/2015	30/10/2015		
NAV	102.443	102.516	102.501	102.543		
Distrib	Distribution to Investors (cpu)					

	Dec'14	Mar'15	Jun'15	Sep'15
Dividend	0.000	0.000	0.000	0.000
Interest	1.778	3.179	1.797	1.838
Distribution	1.778	3.179	1.797	1.838

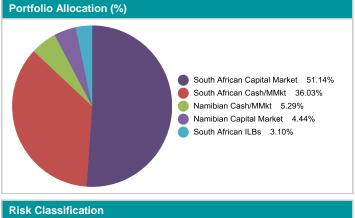
Distribution takes place Quarterly : March, June, September, December

### **Modified Duration**

The FNB Namibia Unit Trusts Income Fund has a modified duration of 2.03 which means the fund will move 2.03% for a 1% move in interest rates.



Annualised Performance						
	1 year	3 years	5 years	7 years	10 years	
Fund	6.26%	6.10%	6.43%	7.58%	7.73%	
Benchmark	6.40%	5.77%	5.75%	6.53%	7.32%	



Risk	Low	Low- Mod	Mod	Mod- High	High
Term	1-3 mths	3mths-1yr	1-3yrs	3-5yrs	5+yrs



investments

## **FNB Namibia Unit Trusts - Money Market Fund**

## **MONTHLY FEEDBACK – 31 October 2015**

### **Portfolio Objective**

The FNB Namibia Unit Trusts Money Market Fund aims to have capital security and liquidity as its primary objectives. The portfolio aims to outperform the benchmark over a rolling on-year period.

#### Investable Universe of Portfolio

The portfolio can invest in South African and Namibian cash and fixed interest instruments issued by the banks, government, parastatals, corporates and other structured finance special purpose vehicles (SPVs).

#### **Portfolio Data**

Portfolio Benchmark	65% STeFI; 35% IJG Namibia Money Market Index			
Portfolio Size	N\$ 1.73 billion			
Portfolio Manager	Conrad Wood			
Inception Date	1 February 2003			
Initial Management Fee	0.50% (incl. VAT)			
Annual Management Fee	0.60% p.a. (excl.VAT)			
Minimum Investment	Lump Sum: N\$ 10,000			
	Monthly: N\$ 500			
Contact Details	4th Floor, Millenium Building, Cnr Dr AB May and Robert Mugabe Street, Windhoek, Namibia			
	Tel: 09264 61 299 8001/8			
	Fax: +264 (0)61 299 8040			

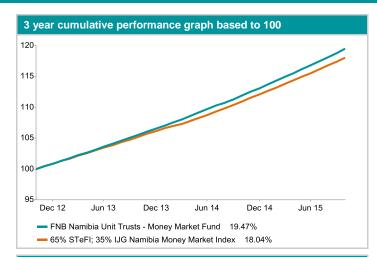
Yield History

i i ora	inotory			
	27/10/2015	28/10/2015	29/10/2015	30/10/2015
Yield	7.03	7.02	6.98	6.99

Effective Yield After Fees

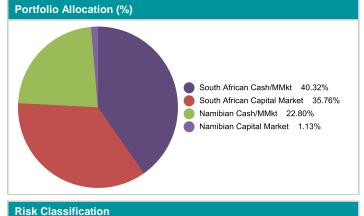
Distribution	to Investors (	cpu)		
	Jul'15	Aug'15	Sep'15	Oct'15
Dividend	0.000	0.000	0.000	0.000
Interest	0.561	0.572	0.553	0.579
Distribution	0.561	0.572	0.553	0.579

Distribution takes place Monthly



#### **Annualised Performance**

Annuanseu		,C			
	1 year	3 years	5 years	7 years	10 years
Fund	6.74%	6.11%	5.99%	6.60%	7.33%
Benchmark	6.40%	5.77%	5.75%	-	-



Risk	Low	Low- Mod	Mod	Mod- High	High
Term	1-3 mths	3mths-1yr	1-3yrs	3-5yrs	5+yrs



investments

# FNB Namibia Unit Trusts - Institutional Money Market Fund

## **MONTHLY FEEDBACK – 31 October 2015**

### **Portfolio Objective**

To outperform the income yield available on money market call accounts by investing in interest-bearing securities and other short-term money market instruments, with a maturity less than 12 months.

## Investable Universe of Portfolio

The portfolio can invest in South African and Namibian cash and fixed interest instruments issued by the banks, government, parastatals, corporates and other structured finance special purpose vehicles (SPVs).

#### **Portfolio Data**

Portfolio Benchmark	65% STeFI; 35% IJG Namibia Money Market Index
Portfolio Size	N\$ 431.44 million
Portfolio Manager	Conrad Wood
Inception Date	1 July 2010
Initial Management Fee	0.2% (incl. VAT)
Annual Management Fee	0.50% p.a. (excl.VAT)
Minimum Investment	Lump Sum: N\$ 10 000
	Monthly: N\$ 2000
Contact Details	4th Floor, Millenium Building, Cnr Dr AB May and Robert Mugabe Street, Windhoek, Namibia
	Tel: 09264 61 299 8001/8
	Fax: +264 (0)61 299 8040

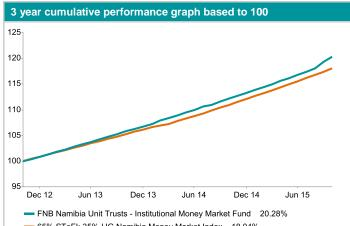
Yield History

The full	instory			
	31/07/2015	31/08/2015	30/09/2015	30/10/2015
Yield	5.61	5.36	6.56	5.99

Effective Yield After Fees

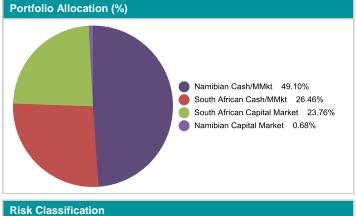
Distribution	to Investors (	cpu)		
	Jul'15	Aug'15	Sep'15	Oct'15
Dividend	0.519	0.480	0.457	0.506
Interest	0.002	0.000	0.000	0.003
Distribution	0.521	0.480	0.458	0.509

Distribution takes place Monthly



65% STeFI; 35% IJG Namibia Money Market Index 18.04%

Annualised Pe	rformance			
	1 year	3 years	5 years	Launch
Fund	7.19%	6.95%	7.29%	6.39%
Benchmark	6.40%	5.77%	5.75%	5.79%



Risk	Low	Low- Mod	Mod	Mod- High	High
Term	1-3 mths	3mths-1yr	1-3yrs	3-5yrs	5+yrs