



FNB Namibia Unit Trusts

Fund Fact Sheets
31 August 2013

FNB Namibia Unit Trusts - General Equity Fund

FNB Namibia Unit Trusts - Income Fund

FNB Namibia Unit Trusts - Money Market Fund

FNB Namibia Unit Trusts - Institutional Money Market Fund



momentum

investments

FNB Namibia Unit Trusts - General Equity Fund

MONTHLY FEEDBACK – 31 August 2013

Portfolio Objective

The fund aims to provide the investor with an easy, efficient and affordable vehicle for investing in shares on the Namibian Stock Exchange and Johannesburg Securities Exchange. The medium to long term goal is to provide superior returns while also containing the risks associated with Equity investments. This is achieved by investing in a broadly diversified portfolio and by active management. The fund will manage exposure to the market in general and to sectors in particular to achieve lower volatility of returns. Our stance within portfolios is defensive, preferring to invest in companies whose fundamental valuation remains compelling irrespective of the economic outlook and outcome. We believe this is prudent given heightened uncertainty.

Investable Universe of Portfolio

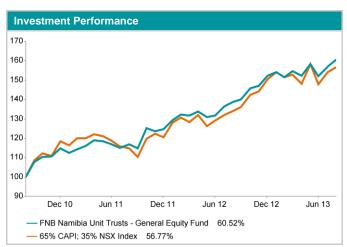
In order to achieve this objective, the securities normally to be included in the FNB Namibia Unit Trusts General Equity Fund will comprise a combination of financially sound ordinary shares and fixed income securities. The manager will be permitted to invest on behalf of the FNB Namibia Unit Trusts General Equity Fund in offshore investments as permitted by legislation.

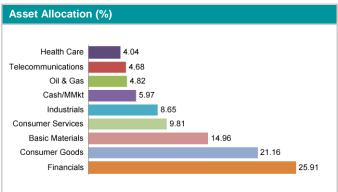
Portfolio Data			
Portfolio Benchmark	65% CAPI; 35% NSX Index (since 30 Sept 2006)		
Portfolio Size	N\$ 20.02 million		
Portfolio Manager	Fungai Tarirah		
Inception Date	1 February 1997		
Initial Management Fee	5.00% (incl. VAT)		
Annual Management Fee	1.00% p.a. (excl.VAT)		
Minimum Investment	Lump Sum: N\$ 500		
	Monthly: N\$ 100		
Contact Details	4th Floor, Millenium Building, Cnr Dr AB May and Robert Mugabe Street, Windhoek, Namibia		
	Tel: 09264 61 299 8001/8		
	Fax: 09264 61 299 8040		

Price History (cpu)					
	31/05/2013	28/06/2013	31/07/2013	30/08/2013	
NAV	564.575	542.128	554.489	567.061	

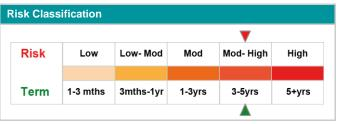
Distribution to Investors (cpu)					
	Dec`11	Jun`12	Dec`12	Jun`13	
Dividend	5.781	10.542	10.215	6.340	
Interest	1.013	0.840	0.562	0.458	
Distribution	6.794	7.929	8.247	5.121	

Distribution takes place Semi-annually : June, December





Top Holdings (%)			
Naspers Ltd -N-	5.16	BHP Billiton Plc	4.68
Standard Bank Group Ltd	4.82	SABMiller Plc	4.67
Sasol Ltd	4.82	British American Tob PLC	4.57
FirstRand Ltd	4.74	FNB Namibia Holdings Ltd	4.07
MTN Group	4.68	Namibian Breweries Ltd	3.81







investments

FNB Namibia Unit Trusts - Income Fund

MONTHLY FEEDBACK – 31 August 2013

Portfolio Objective

The FNB Namibia Unit Trusts Income Fund aims to achieve the highest level of income consistent with low risk. The portfolio will be measured against the Alexander Forbes STEFI composite.

Investable Universe of Portfolio

In order to achieve this objective, the portfolio may invest in domestic and South African cash and money market instruments issued by the banks, government, parastatals and corporates. The investment manager is mandated to invest in a fully discretionary fixed income portfolio managed according to the manager's best investment view taking active decisions on duration, yield curve shape and credit exposure.

Portfolio Data		
Portfolio Benchmark	STeFI Composite	
Portfolio Size	N\$ 105.13 million	
Portfolio Manager	Conrad Wood	
Inception Date	1 May 2002	
Initial Management Fee	0.75% (incl. VAT)	
Annual Management Fee	0.75% p.a. (excl.VAT)	
Minimum Investment	Lump Sum: N\$ 500	
	Monthly: N\$ 100	
Contact Details	4th Floor, Millenium Building, Cnr Dr AB May and Robert Mugabe Street, Windhoek, Namibia	
	Tel: 09264 61 299 8001/8	
	Fax: 09264 61 299 8040	

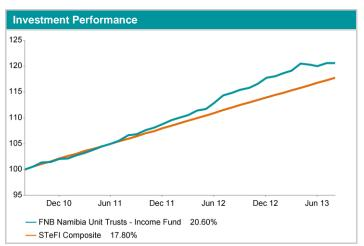
Price History (cpu)				
	31/05/2013	28/06/2013	31/07/2013	30/08/2013
NAV	104.842	104.543	103.637	103.590

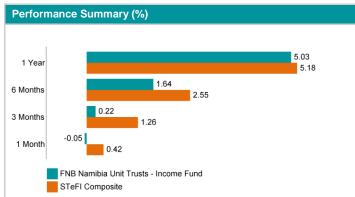
Distribution to Investors (cpu)					
	Sep`12	Dec`12	Mar`13	Jun`13	
Dividend	0.000	0.000	0.000	0.000	
Interest	1.527	1.475	1.404	1.480	
Distribution	1.527	1.475	1.404	1.480	

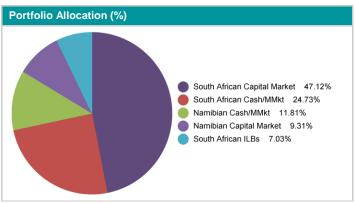
Distribution takes place Quarterly: March, June, September, December

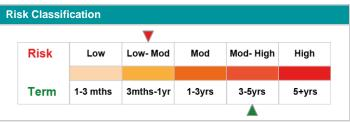
Modified Duration

The FNB Namibia Unit Trusts Income Fund has a modified duration of 2.03 which means the fund will move 2.03% for a 1% move in interest rates.











investments

FNB Namibia Unit Trusts - Money Market Fund

MONTHLY FEEDBACK – 31 August 2013

Portfolio Objective

The FNB Namibia Unit Trusts Money Market Fund aims to have capital security and liquidity as its primary objectives. The portfolio aims to outperform the benchmark over a rolling on-year period.

Investable Universe of Portfolio

The portfolio can invest in South African and Namibian cash and fixed interest instruments issued by the banks, government, parastatals, corporates and other structured finance special purpose vehicles (SPVs).

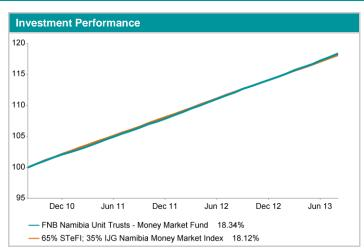
Portfolio Data	
Portfolio Benchmark	65% STeFI; 35% IJG Namibia Money Market Index
Portfolio Size	N\$ 1.51 billion
Portfolio Manager	Conrad Wood
Inception Date	1 February 2003
Initial Management Fee	0.50% (incl. VAT)
Annual Management Fee	0.60% p.a. (excl.VAT)
Minimum Investment	Lump Sum: N\$ 500 Monthly: N\$ 100
Contact Details	4th Floor, Millenium Building, Cnr Dr AB May and Robert Mugabe Street, Windhoek, Namibia Tel: 09264 61 299 8001/8 Fax: 09264 61 299 8040

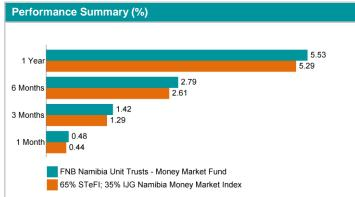
Yield	History			
	31/05/2013	28/06/2013	31/07/2013	30/08/2013
Yield	5.36	5.66	5.69	5.68

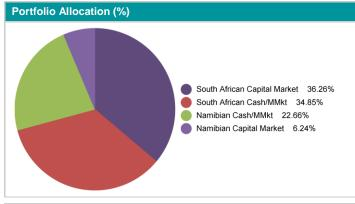
Effective Yield After Fees

Distribution to Investors (cpu)				
	May`13	Jun`13	Jul`13	Aug`13
Dividend	0.000	0.000	0.000	0.000
Interest	0.456	0.459	0.479	0.481
Distribution	0.456	0.459	0.479	0.481

Distribution takes place Monthly











momentum

investments

FNB Namibia Unit Trusts - Institutional Money Market Fund

Market Fund

Portfolio Objective

To outperform the income yield available on money market call accounts by investing in interest-bearing securities and other short-term money market instruments, with a maturity less than 12 months.

Investable Universe of Portfolio

The portfolio can invest in South African and Namibian cash and fixed interest instruments issued by the banks, government, parastatals, corporates and other structured finance special purpose vehicles (SPVs).

Portfolio Data	
Portfolio Benchmark	65% STeFI; 35% IJG Namibia Money Market Index
Portfolio Size	N\$ 134.77 million
Portfolio Manager	Conrad Wood
Inception Date	1 July 2010
Initial Management Fee	0.2% (incl. VAT)
Annual Management Fee	0.50% p.a. (excl.VAT)
Minimum Investment	Lump Sum: N\$ 10 000 Monthly: N\$ 200
Contact Details	4th Floor, Millenium Building, Cnr Dr AB May and Robert Mugabe Street, Windhoek, Namibia Tel: 09264 61 299 8001/8 Fax: 09264 61 299 8040

Yield	History			
	31/05/2013	28/06/2013	31/07/2013	30/08/2013
Yield	5.27	5.65	5.07	5.07

Effective Yield After Fees

Distribution to Investors (cpu)				
	May`13	Jun`13	Jul`13	Aug`13
Dividend	0.445	0.445	0.401	0.458
Interest	0.004	0.002	0.001	0.001
Distribution	0.449	0.446	0.403	0.459

Distribution takes place Monthly

MONTHLY FEEDBACK – 31 August 2013

